An Online Tool for Developing Group Projects with In-Built IDE and Communication Tools.

Prof. Vrushali Kondhalkar, Gulshan Varma, Samiksha Belgaonkar, Pooja Gupta , Dhananjay Tamhane

JSPM's Jayawantrao Sawant, College of Engineering, Hadapsar, Pune-411028

ABSTRACT

Today the trend is to perform software development work by a team who are distributed at different locations. Such team members use technologies such as internet to interact, collaborate and share ideas with each other on tasks and projects. The role of technology in team is to overcome the complexities of time and distance in communication and collaboration. In the existing system, Online Tools are developed which have the functionalities to help such teams by giving them a platform to interact with each other, organize a meeting to share an idea or discuss a project. They can even schedule events such as weekly meeting in order to complete the project or modules. These existing tools provide a base for the members to work but the actual work cannot be performed by such tools such as developing a project, real time interaction such video conferencing, screen sharing, etc. The proposed system has overcome such drawbacks by providing additional feature like an online IDE which helps the team members to keep the track of the project by maintaining a timeline. To enhance the interaction Video conferencing is added in our proposed tool so that user can share ideas and all the shared files within the interaction is stored at a common repository.

Keyword: (Software Development, online tools, IDE, video conferencing, repository, etc.)

INTRODUCTION

The Concept of distributed Team is a group of individuals who work across time, space and organizational boundaries connected by webs of communication technology. But practically, Distributed team is a group of People working on the same objective which are separated by geographical location whether that means working on different levels of the same building, or in a neighboring city, or in a totally different time zone. So, we have proposed this tool in which we are integrating all the functionalities required to work in the virtual environment.

I. MOTIVATION

In any organization, a project is distributed within a team and each member in a team is assigned a task with respect to his skills. But sometimes the tasks are limited to individual skillset, so organization has to hire another professional who has particular skillset and expertise in that field, and he can perform the task without arriving at that particular location. Sometimes such task is assigned to a team, and co-ordination among such team is even more challenging for physically separated group members.

There are many existing platforms which support distributed groups but not all the factors are supported by these platforms. Media exchange, delay in communication, lack of focus in a team, expensive communication cost, lack of co-ordination among the groups are some obstacles that needs to be overcome. There is a need to co-ordinate the real time interaction to overcome the scheduling problem in team. Also to conduct formal meetings, we need synchronised interaction to report the status of the project

II. OBJECTIVE

The proposed tool tends to store all the code and the resources required for the project implementation at single place. The communication between the user and the cloud will be reliable and the data will be easy to upload or download from the cloud. All the data will be well organised and maintained in the cloud for faster search results will request for the data. This all adds up to a single tool which will allow many software developers to

work on a given project without requiring them to share a common network so that more time is spend on the actual coding rather than time and resource management.

III.TECHNOLOGIES TO BE USED

A. About C#

C# is a simple, modern, general-purpose, object-oriented programming language developed by Microsoft within its .NET initiative in 2000. When C# is compared with C++, it have advantages such as a *native* garbage-collection, It allows you to treat class-methods' signatures as free functions, It also has a huge standard library with so much useful stuff that's well-implemented and easy to use.

And when C# is compared with java, it has the following advantages like it doesn't have checked exceptions and also it's deeply integrated with Windows, It has dynamic variables.

B. About ASP.NET

ASP (Classic ASP) was introduced in 1998 as scripting language on Microsoft's first server side.ASP.NET was released in 2002 as a successor to Classic ASP (Active Server Pages). ASP is a framework used for building web pages. ASP.NET pages have the extension (.asp) and are written in C# .ASP and ASP.NET both are server side technologies. Both technologies help computer code to be executed by an Internet server. When a browser requests an ASP or ASP.NET file, the ASP engine reads the file, executes any code in the file, and returns the result back to the browser.

C. .NET Framework

.NET is a programming framework developed by Microsoft which is used by developers to create applications more easily. A framework is just like a bunch of code that the programmer can call without having to write it explicitly. The main two components of .Net Framework are namely Common Language Runtime (CLR) and .Net Framework Class Library (FCL). Programs written for .NET Framework execute in a software environment (in contrast to a hardware environment) named Common Language Runtime (CLR), an application virtual machine that provides services such as memory management, security and exception handling.

D. Web Technologies

The methods by which computers communicate with each other with the help of mark-up languages and multimedia packages are known as **web technology**. Web technology provides the ways to interact with hosted information such as websites. Using a variety of mark-up languages, like hypertext mark-up language (HTML) and cascading style sheets (CSS), delivering text to producing incredible graphics possible.

E. Cloud

Cloud computing is the delivery of computing services like servers, storage, databases, networking, software, analytics and more over the Internet. Cloud storage is a cloud computing model in which data is stored on remote servers accessed from the internet or cloud. It is managed, operated and maintained by a cloud storage service provider on storage servers that are built on non - physical that is on virtualization techniques. Google Drive allows users to store files in the cloud, synchronize files across devices, and also to share it.

IV. OVERALL DESCRIPTION

A. Product Perspective

The main perspective of our project is to provide an online environment to work on a single project with the distributed teams.

B. Interface:

- 1. Hardware Requirements:
 - i. Processor The minimum Pentium IV with 900 MHz
 - ii. RAM 1GB of RAM available
 - iii. Hard disk minimum 40GB
- 2. Software Requirements:
 - i. Operating System : Windows XP, 7,8 and other operating systems like Linux, MacOS.
 - ii. .NET is Platform independent.
- 3. Programming Languages:
 - i. C Sharp.
 - ii. Asp .NET

iii. SQL Server

C. Product Function:

The goal is to provide an online environment to work on a single project with the distributed teams. For this, we need two interfaces like

i. Admin Interface.

In Admin interface, we provide major services such as to create a project group. He can also add Users, Delete users, Can keep a watch on the database, or if the user is locked out of his account he can change the password.

Users need to be validated by the admin by responding to the request send by the user. He can also use all the features of the user interfaces too.

ii. User Interface.

V.

In User interface, the interface will be divided into two parts such as the interaction part and the coding part. The interaction part will contain the functionalities of screen sharing, Upload the data, retrieve the data, send the mail or get on instant chat with the peer members.

The coding part consists of features like create a coding project, compile the project and save the project for later presentation. This whole system acts as a version control System.

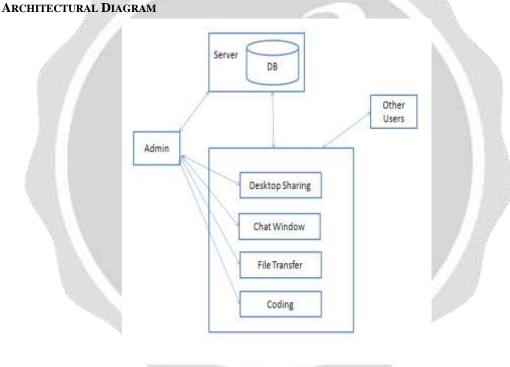


Fig. 1 : Basic Architecture

The Basic architecture of the system is described in Fig.1,

As the database will be accesible in every stage of operations, it must be well connected with all the functions of the tool. Admin will have all the right to manage the database and the user will be able to upload media and view or download the media resources. The code section will be seperated from the commom shared media as project which is being devloped.

Modules of Proposed System:

a. Server Based Database

It has the ability to manage large amounts of data efficiently in a way that enables many users to access and update the data simultaneouly.

b. Chat window

In Chatting window, we are parsing user name, message and message time. We are getting user image by user name that we have stored in the database. If the user doesn't have any image, we are setting a dummy image for them.

c. Coding

In this module, we have implemented a IDE in which can upload a code file or write the code from scratch. Initially the code is complied and then the output i.e. the result is displayed if the code is compiled with no error.

d. Video Conferencing

In video conferencing, it makes possible to get easy and real time interaction among mutiple systems. It lets the people in the remote area to hold face to face meetings.

VI.ALGORITHMS OF PROPOSED SYSTEMS

There are various functionalities used in this tool for the interaction between different user like chatting, video conferencing and media sharing. To implement these functions, we need various algorithms such as PEKS algorithm, AES encryption algorithm, RSA algorithm, BRA algorithm and STL algorithm.

We have analyzed them and according to our requirement following algorithms are important such as BRA algorithm for Image/video/audio compression and PEKS for secure retrieval of data from the cloud.

Byte Rotation Algorithm (BRA) Algorithm

The multiple encryption and multilevel encryption system provides sufficient security. But a security level is increased, the time for encryption and decryption along with the complexity of algorithm is also increased. Also speed and performance of these systems is low. This is the major cause of decreasing the speed and efficiency of the encryption system. In this work we will implement a new encryption algorithm Byte Rotation Algorithm which enhances the security as well as speed of the encryption scheme.

We studied two algorithms for network security. One is Byte-Rotation algorithm (BRA) and second is Advance Encryption Standard algorithm (AES). In BRA algorithm random key generation technique and symmetric key is used. Implementation of both algorithms is done by java programming language. File encryption and decryption time is also calculated by .net programming language. The Byte-Rotation algorithm gives higher quality result as compared to AES algorithm.

- 1. It is a Symmetric Key Block Cipher Algorithm.
- 2. Each block size is of 16 bytes.
- 3. Size of Key matrix is 16 bytes.
- 4. Values of Key matrix are randomly selected.

Public Key Encryption with keyword Search (PEKS)

A non-interactive searchable encryption scheme (PEKS) that is much secure against an dynamic chosen keyword attack gives rise to a cipher text guessing leading to leak the private key which is used to encrypt the file, making it vulnerable to hackers. We define and construct a mechanism that enables Alice to provide a key to the gateway that enables the gateway to test whether the word urgent is a keyword in the email without learning anything else about the email. We refer to this mechanism as Public Key Encryption with keyword Search.

Consider an example, Suppose Bob wants to sends encrypted email to Alice using Alice's public key. Both the contents of the email and the keywords are encrypted. In this case the mail gateway cannot see the keywords and hence cannot make routing decisions. As a result, the mobile people project is unable to process secure email without violating user privacy. Our goal is to enable Alice to give the gateway the ability to test whether "urgent" is a keyword in the email, but the gateway should learn nothing else about the email. More generally, Alice should be able to specify a few keywords that the mail gateway can search for, but learn nothing else about incoming mail.

To do so, Bob encrypts his email using a standard public key system. He then appends to the resulting cipher text a Public-Key Encryption with keyword Search (PEKS) of each keyword. To send a message M with keywords $W1, \ldots, Wm$ Bob sends

EApub (M) \parallel PEKS(Apub, W1) $\parallel \cdot \cdot \cdot \parallel$ PEKS(Apub, Wm)

Where Apub is Alice's public key. The point of this form of encryption is that Alice can give the gateway a certain trapdoor TW that enables the gateway to test whether one of the keywords associated with the message is equal to the word W of Alice's choice. Given PEKS(Apub, W0) and TW the gateway can test whether W = W0. If W = 0 the gateway learns nothing more about W 0. Note that Alice and Bob do not communicate in this entire process. Bob generates the searchable encryption for W0 just given Alice's public key

The problem is computationally difficult (NP-hard), however, there are efficient heuristic algorithms that are commonly employed and converge quickly to a local optimum.

NP-hard and NP-Complete Analysis

NP-hard means a lot of times you can solve a problem by reducing it to a different problem. I can reduce Problem B to Problem an if, given a solution to Problem A, I can easily construct a solution to Problem B. (In this case, "easily" means "in polynomial time.")

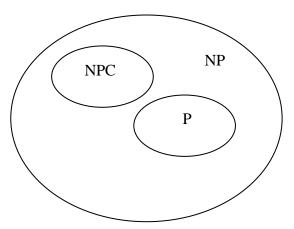


Fig. 2 : NP hard and complete NP-complete

A technical point: O(n) actually means the algorithm runs in asymptotically linear time, which means the time complexity approaches a line as n gets very large. Also, O(n) is technically an upper bound, so if the algorithm ran in sub linear time you could still say it's O(n), even if that's not the best description of it.

VII. MATHEMATICAL MODEL

Let Assume S be the system which execute the tool

S={s, e, X, Y, T, F_{main}, NDD, DD, Success, Failure}

S (**System**) = is our proposed system which includes following tuple.

s (initial state at time T) = GUI of the environment. The GUI provides space to enter Login details.

X (input to system) : Input Query. The user has to first enter the login details. The details may be valid or invalid, such that the process is repeated.

Y (output of system): The user will get the access to his personalized services and the project he's been working on, in his account.

T (No. of steps to be performed) : 5. These are the total number of steps required to process a query and generates results.

 $f_{main}(main algorithm)$: It contains Process P. Process P contains Input ,Output and subordinates functions. It shows how the query will be processed into different modules and how the results are generated.

DD (deterministic data): It contains Database data which is located on the cloud. Here we have considered MySQL which contains number of queries. Such queries are user for showing results. Hence, MySQL is our DD.

NDD (non-deterministic data): The project will be compiled in users account and project result will generate some result in the form of data, which will be stored on the Database, that data will be Non-deterministic Data..

Success = successfully recommended best tool as per user's demand

Failure = Failed to be recommended.

Subordinate functions:

Where

```
s=Start State
e=End State
X=\{Set Of Inputs\}
= \{x1,x2,x3,x4,x5\}
Where x1= Log in details

x2=Register details.

x3=interaction

x4=code editor

x5=input to code editor

Y={Set of Outputs}

= \{y1,y2,y3,y4,y5\}
```

Where,

y1= The user will get into his account. y2= The user account will be created. y3= interaction activity starts y4= code editing window will start y5= output according to the code $F_{main} = \{Set of procedure\}$ $= \{f1, f2, f3, f4, f5, f6\}$ Where f1= Take x1 input f2= Give y1 output f3= Take x2 input f4= Give y2 output f5= interaction activities f6= code editor



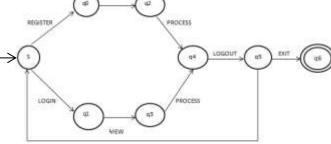


Fig 3: State Transition Diagram

Where,

s=input state
x=query
q0= Register a new user
q1= Login into your account
q3= Display the personalized environment
q2= create an account and setup the environment

q4= The main process

q5 = Logout from the account

q6 = exit

Explanation

The 'q1 'state is the login state where user either enter the user name and password or create a new account. The q1 follows the login state and opens the account at stage q3 and if he wants to develop a code he switches to state q4.

The q1 state creates a new account and setup it according to the user make state transition to view the environment and configures it, then it switches to the q4 state and do the basic operations. To logout, user jumps to the q5 state and he can repeat the states by logging on or to state q6 by terminating the program.

VIII. LITERATURE SURVEY

Ali M. Sagheer, et.al 2011 [1], this paper provide us the Advanced encryption system, which is useful in secure tramission of file or messages. But we have observed that, if the mail-gateway wants to search a keyword "lunch" in the mail, it cannot search the contents of the file as it is encrypted so, it can't make routing decisions. The goal here is to give the gateway the ability to test whether "lunch" is keyword in mail, but the mail-gateway must not learn anything else about the mail. Fu-Kuo, et.al 2013 [3] enables us to search encrypted keywords without compromising the security of the original data. In this paper, we address three important issues of PEKS

scheme such as refreshing keywords, removing secure channel and processing multiple keywords. So, in the paper we have removed the secured channel and constructed a new PEKS which is based on Identity Based Encryption (IBE). Punam V. Maitri, et.al 2014[9] using BRA algorithm secured file transmission is provided, where user sets time and frequency. The performance of file transmission is increased. It concludes that BRA algorithm is way better than AES algorithm as the data is transmitted with minimum delay. For increasing speed of encryption of data concept of multithreading is used. Tor Erlend Fgri, et.al 2016 [7] we addressed the problems faced by the virtual distributed team, to overcome the issues, a web based working environment which is the result of analysis of the problem faced by distributed users. So the proposed tool is an integrative framework where the distributed users can share a common workspace.

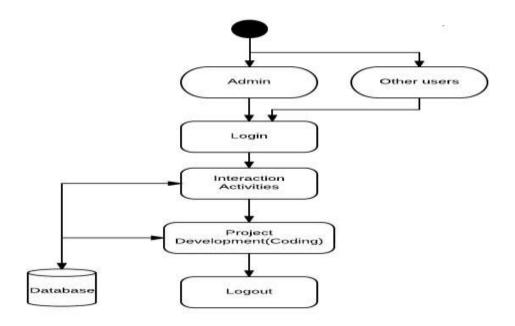


Fig 4: Block Diagram of Proposed System

IX.RESULT AND ANALYSIS

The Proposed System result and Analysis are as follows:

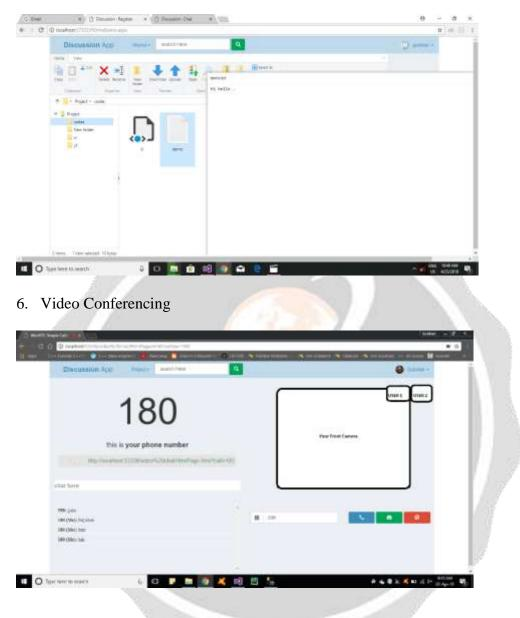
1. Registration

| () heat-sector () heat-sector () | | 0 - 5 × |
|--|---|--------------------------------|
| | Discussion App | |
| | Register generation | |
| | Editors 1 const. Passe tit and this bet. | |
| | remit a | |
| | Talgard processor | |
| | | |
| | | |
| C O Type have to search & | D 4 1 0 0 1 | e ^a ∧ no a cine tau |

2. Login Page

| Chat Window | |
|---|----------|
| | |
| | |
| | |
| | |
| | |
| | |
| | |
| | |
| | |
| | |
| | |
| Outer the second of | |
| Chat Window | |
| Image: States of the state | iciani 🖷 |
| Image: States of the state | |
| Or manufacture from the first of the fi | |
| Or manufacture from the first of the fi | |
| Discussion Apy were were and | a × |
| W W Within as W Within as< | |
| W W Within as W Within as< | |
| Image: problem for the first proble | |
| Image: Section of the section of th | |
| Once texts want Once | |
| Image: Section of the sectio | |
| Image: | |
| Code Editor | |
| Code Editor Image: Second Se | |
| Code Editor Image: Second Se | |
| Code Editor Image: Second Se | |
| Code Editor Image: Second Se | |
| Code Editor | |
| Code Editor | |
| Discussion Openant | sone 🖷 |
| Discussion Openant | |
| Construction C | a: .0 |
| Complex Complex Press • Construction • engl Scotter • engl Scot | 0 X |
| Complex Complex Here * registra ming Statem ming Statem ming Statem * cases * sense Marel ming Statem ming Statem ming Statem * cases * sense Marel ming Statem ming Statem ming Statem ming Statem * cases * sense Marel ming Statem < | |
| Projects ended Statework There | |
| twen form the sense that the sense tha | |
| * weeks week * 0 Control * Second of * W * W * W * W * W * W * W * W | |
| <pre>* Contain * complexem * # * # * # * # * # * # * # * # * # * #</pre> | |
| * # * * | |
| | |
| Compiler Output | |
| Compiler Output | |
| | |
| une 31 Errerine CS 002 - Type or namespace sensors to esti-of Relexpacted | |
| | |
| | |

5. File Manager



X. CONCLUSION

In this paper, we have studied existing software tools and observed the problems faced by the users who are trying to interact efficiently with their corresponding members. In order to remove these obstacles; we have merged all the essential services which are necessary for development of the project.

This will help the team members to come together and develop a project from a single tool. Various different algorithms are analysed and compared for our web tool and various data encryption techniques and compression algorithms are used to make the process fast and secure.

REFRENCES

[1] Ali M. Sagheer, Salah S. Al-Rawi, Omar A. Dawood. "Proposing of Developed Advance Encryption Standard", Developments in E-systems Engineering (DeSE), 2011

[2] Choi Seung-Han,"The Development of Video Conferencing system on based on Presenter/ Observer Group", 2015 17th International Conference on Advanced Communication Technology (ICACT) [3] Fu-Kuo Tseng, Rong-Jaye Chen, and Bao-Shuh Paul Lin ," iPEKS: Fast and Secure Cloud Data Retrieval from the Public-key Encryption with Keyword Search.", 2013 12th IEEE International Conference on Trust, Security and Privacy in Computing and Communications

[4] Rodrigo Laiola Guimares,"Rethinking Online Code

Editors for Authoring Web-Based Multimedia Presentations", 2016 IEEE International Symposium on Multimedia (ISM)

[5] LingWu, Guangtai Liang, QianxiangWang, "Program Behavior Analysis and Control for Online IDE", 2012 IEEE 36th Annual Computer Software and Applications Conference Workshops

[6] Dan Miao, Jingjing Fu, Yan Lu, Shipeng Li, Chang Wen Chen, "High Frame Rate Screen Video Coding for Screen Sharing Applications", 2014 IEEE International Symposium on Circuits and Systems (ISCAS)

[7] Tor Erlend Fgri, Viktoria Stray, Nils Brede Moe "Shared knowledge in virtual software Teams", 2016 IEEE 11th International Conference on Global Software Engineering (ICGSE)

[8] Jinting Guan, Meishuang Tang, Guangzao Huang, Wenbing Zhu, Sun Zhou, Guoli Ji A New Small,"World Network Model for Instant Messaging Chat Network", 2016 11th System of Systems Engineering Conference (SoSE)

[9] Punam V. Maitri , Sarika T. Deokate , Rekha V. Sarawade , Mayuri P. Patil ,"Secure file transmission using byte rotation algorithm in network security", International Conference for Convergence for Technology-2014

[10] Charles Steinfield, Chyng-Yang Jang, Ben Pfaff," Supporting Virtual Team Collaboration: The TeamSCOPE System", GROUP '99 Proceedings of the international ACM SIGGROUP conference on Supporting group work, 1999

