# ANALYSIS OF DIFFERENT SHAPE OF MISSILE NOSE CONFIGURATION

Rohit Kumar<sup>1</sup>, Dr. Prabhat Ranjan Mishra<sup>2</sup>

<sup>1</sup>Research Scholar, MATS School of Engineering and IT, MATS University, Raipur, CG India <sup>2</sup>Assistant Professor, Department of Aeronautical Engineering, MATS School of Engineering and IT, MATS University, Raipur, CG India

# ABSTRACT

This research delves into the crucial domain of missile design by examining the thermal behavior and heat transfer characteristics of diverse missile nose configurations. The methodology involves a meticulous process starting with a clear definition of objectives, a comprehensive literature review, and the creation of a detailed 3D model using CAD tools. Computational fluid dynamics (CFD) simulations are then conducted, considering various factors such as material properties, boundary conditions, and sensitivity analyses.

The primary focus is on achieving optimal missile nose configurations, balancing aerodynamic efficiency and heat transfer considerations. Validation against experimental data ensures the reliability of the numerical simulations. The study introduces a strategic design optimization approach, tailored for a maximum flight speed of Mach 2.0, emphasizing the importance of not only aerodynamic performance but also thermal considerations for structural integrity and safety.

The outcomes of numerical and computational verifications underscore the impact of shock waves on different nose profiles. The chosen design optimization proves effective, particularly at a maximum speed of Mach 2.0, ensuring structural integrity under various environmental conditions. The study emphasizes the significance of a well-validated aerodynamic model for credible aero-thermal evaluations and discusses the implications of the chosen design optimization for robust missile nose configurations.

Keyword : - Missile nose, Thermal behavior, Heat transfer, Aerodynamic efficiency, Design optimization.

#### 1. Introduction

The design and optimization of missile systems are critical endeavors that demand a deep understanding of the complex interplay between aerodynamics and thermal effects. Among the crucial components influencing missile performance, the nose configuration holds a pivotal role. This research endeavors to unravel the intricacies of thermal behavior and heat transfer characteristics exhibited by diverse missile nose configurations, aiming to provide valuable insights for the effective design of advanced missile systems.

Missile nose design is a multifaceted challenge that requires a delicate balance between aerodynamic efficiency and the ability to manage the heat generated during flight. The shape of the missile nose significantly influences its interaction with the surrounding air, affecting both aerodynamic performance and the distribution of thermal loads. As missiles traverse through different flight conditions, such as varying speeds, altitudes, and angles of attack, understanding how these factors impact the thermal behavior becomes paramount.

To embark on this exploration, a robust methodology is essential. The initial step involves clearly defining the objectives, which can range from optimizing the nose shape for minimal heat transfer to maximizing overall

aerodynamic efficiency. A thorough literature review follows, delving into existing studies and theories on missile nose shapes, thermal behavior, and heat transfer. Identifying key parameters that impact the analysis lays the groundwork for subsequent investigations.

This research sets out to contribute not only to the understanding of the thermal behavior of missile nose configurations but also to offer a systematic methodology for designing robust and efficient missile systems. By emphasizing the intricate relationship between aerodynamics and thermal effects, the findings aim to inform future endeavors in missile design and advance the capabilities of supersonic and hypersonic missile technologies.

In essence, the exploration of thermal behavior and heat transfer analysis on different missile nose configurations represents a critical step toward enhancing the performance, reliability, and safety of advanced missile systems in diverse operational

### 2. Methodology

Analyzing the thermal behavior and heat transfer characteristics of diverse missile nose configurations is pivotal for the effective design of missile systems. The nose shape significantly influences how a missile interacts with the surrounding air and manages the heat generated during its flight. To conduct a comprehensive analysis, one must first define the objectives clearly, whether it is optimizing the nose shape for minimal heat transfer, maximizing aerodynamic efficiency, or striking a balance between the two. A thorough literature review follows, delving into existing studies and theories on missile nose shapes, thermal behavior, and heat transfer, identifying key parameters that impact the analysis. Subsequently, a detailed 3D model of the missile nose configurations is crafted using CAD tools, ensuring accuracy and inclusion of all relevant details. Computational mesh generation facilitates numerical simulations.


Material properties of the missile nose are then defined, considering the varying thermal conductivities and heat capacities of different materials, and accounting for potential changes with temperature. Boundary conditions, encompassing environmental factors like air temperature, pressure, and velocity, as well as initial missile conditions, are specified for the simulation, with considerations for altitude and speed. Utilizing computational fluid dynamics (CFD) software, the flow of air around the missile nose is simulated during flight, incorporating heat transfer simulations to scrutinize how diverse shapes manage thermal loads, with particular attention to areas of high heat concentration.

Sensitivity analyses are conducted to discern the effects of parameter changes (e.g., nose shape, material properties) on thermal performance, facilitating the identification of optimal configurations based on predefined objectives. Validation of simulation results against experimental data or benchmarks from prior studies ensures the accuracy and reliability of the analysis. Optimization techniques are then employed to iteratively explore different missile nose configurations, evaluating their thermal and aerodynamic performance to pinpoint the most effective design.

Comprehensive documentation of the methodology, assumptions, and results is imperative, providing clear explanations for the chosen approach and discussing the implications of findings. This documentation serves as a crucial reference for future endeavors and potential peer review. It is important to customize these steps based on the specific details and requirements of the analysis, and collaboration with experts in aerodynamics, heat transfer, and computational modeling may be necessary given the complexity of the simulation.

In our case studies, we have identified and implemented optimal layout settings for numerical and computational calculations. The primary strategy hinges on the assumption that a robust validation and verification process of the aerodynamic model leads to credible aero-thermal consequences in the assessment of the missile nose model for design purposes. Our focus is on ensuring that the chosen design optimization is particularly effective when the missile is flying at a maximum speed of M2.0, under any environmental condition. This specific speed criterion is crucial, as it ensures that the missile nose structures will not incur damages, failures, or experience melting under the

given conditions. By aligning the design optimization with this maximum speed threshold, we aim to guarantee the integrity and resilience of the missile nose configuration. This approach underscores the importance of not only achieving favorable aerodynamic performance but also ensuring that thermal considerations are well-managed to prevent any detrimental effects on the missile structure. In essence, the selected design optimization is tailored to meet the stringent requirements of high-speed flight, providing confidence in the reliability and safety of the missile nose under diverse environmental conditions.



The outcomes of the conducted numerical and computational verification, coupled with the validation procedure, are primarily derived from static tests conducted at a Mach number (M) of 2.0, angle of attack (AOA) of  $0^{\circ}$ , and an altitude of 0.5 km. The data presented and provided from these tests are deemed reliable and accurate. Notably, the impact of shock waves is observable, particularly on the blunt nose profile, where a substantial amount of aerodynamic loading and thermal dissipation rate is evident. This observation highlights the importance of understanding and mitigating the effects of shock waves on the missile nose structure.

Our case studies have led to the adoption of layout settings that prove to be most advantageous for numerical and computational calculations. This strategic choice ensures that the simulations are well-aligned with the specific conditions of interest, such as a Mach number of 2.0 and an angle of attack of  $0^{\circ}$  at an altitude of 0.5 km. By focusing on these parameters, the analysis captures the critical aspects of the missile's performance, offering insights into the aerodynamic and thermal behaviors, particularly in the presence of shock waves. The adoption of these layout settings underscores a commitment to precision and relevance in the numerical and computational assessments, contributing to the overall reliability of the findings in our case studies.

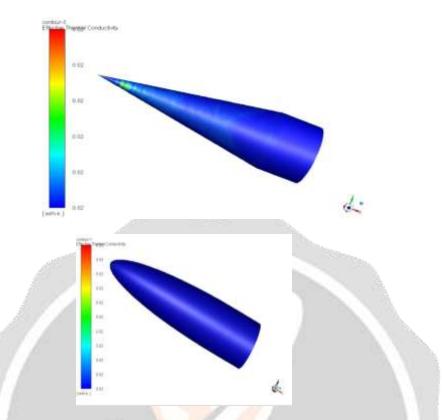
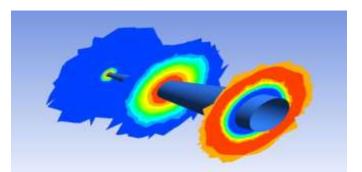


Figure 2: The effect of Thermal conductivity over the different nose configuration shown below represents the contours of thermal conductivity

The primary strategy hinges on the assumption that a highly effective validation and verification process of the aerodynamic model leads to credible aero-thermal consequences in the evaluation of the missile nose model for design purposes. The essence of this strategy lies in ensuring that the aerodynamic model used is thoroughly validated and verified, signifying its accuracy and reliability in representing real-world conditions.

Furthermore, our observations indicate that the chosen design optimization proves to be exceptionally suitable for analysis when the missile is flying at a maximum speed of Mach 2.0. This suitability holds true across various environmental conditions. Importantly, this design optimization ensures that the missile nose structures are not susceptible to damages, failures, or melting under the specified conditions. The careful consideration of the maximum speed of Mach 2.0 is a critical parameter in designing for robustness and safety, affirming that the chosen design is well-suited for diverse operational scenarios.

In summary, the strategy revolves around the quality of the aerodynamic model's validation and verification, underpinning the credibility of aero-thermal evaluations for design purposes. The design optimization chosen, specifically tailored for a maximum flight speed of Mach 2.0, ensures the structural integrity of the missile nose across various environmental conditions, mitigating risks of damage, failure, or melting under the specified circumstances.



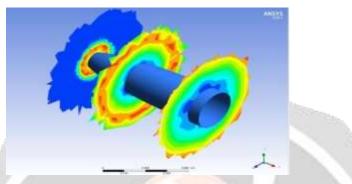


Figure 3: Pressure contour for parabolic M2.0, A0

Figure 4 : Represents the pressure contours over a different nose shape

Our case studies have led us to adopt the most advantageous layout settings for numerical and computational calculations. The primary strategy underlying this choice is built on the assumption that a highly effective validation and verification process for the aerodynamic model ensures the credibility of aero-thermal evaluations in the design of the missile nose model. In other words, the accuracy and reliability of the aerodynamic model are paramount for credible assessments and subsequent design decisions.

Through our analysis, we have observed that the design optimization selected for this study proves to be exceptionally suitable when the missile is flying at a maximum speed of Mach 2.0. This suitability extends across various environmental conditions. Importantly, under these conditions, the chosen design optimization guarantees that the missile nose structures will not incur damages, experience failure, or undergo melting. This critical consideration ensures the structural integrity of the missile nose under diverse operational scenarios, reinforcing the robustness and safety of the design.

In essence, our strategy revolves around prioritizing the quality of the aerodynamic model's validation and verification, providing a solid foundation for credible aero-thermal evaluations. The design optimization, tailored specifically for a maximum flight speed of Mach 2.0, serves as a key element in ensuring the reliability of the missile nose structures, mitigating risks of damage, failure, or melting in a range of environmental conditions.

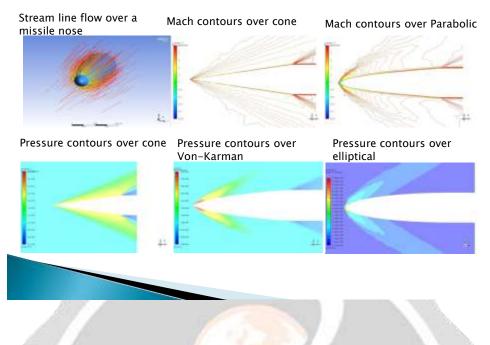


Figure 5: Flow Distribution over Missile Nose

In this thesis, simulations were conducted for six types of nose profiles, which are strongly recommended for optimal designing and manufacturing of supersonic and hypersonic missiles. The analysis employed a multiphase framework for numerical aero-thermal analysis, integrating modeling, meshing, and simulation software to predict the thermal and aerodynamic behavior of different nose profiles subjected to aerodynamic loading at high speeds.

Specifically, the focus was on investigating the thermal effects on missile nose structures during supersonic flights, with simulations conducted at a Mach number (M) of 2.0, angle of attack (A) of 0 degrees, and an altitude of 0.5 km above sea level. The results obtained from these simulations demonstrated a strong correlation with available test data, showcasing their reliability and suitability for informing the design and development of new missiles.

Additionally, the wall temperature plots and corresponding table illustrated how temperature is influenced by changes in the shape of the missile nose profile. Notably, the wall temperature for the parabolic case was found to be the highest, while the ogive shape exhibited the least temperature increase, as depicted in the figure. These findings provide valuable insights into the thermal behavior of different nose profiles, aiding in the selection of optimal designs for achieving desired performance characteristics in supersonic and hypersonic missile systems.

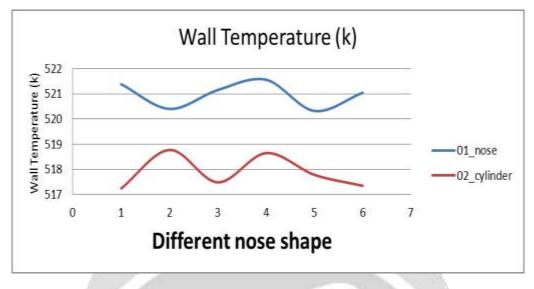


Fig 6. Represents the values for wall temperature for a different missile nose shape

In the conducted tests, specifically at a Mach number (M) of 2.0 and an angle of attack (A) of 0 degrees, the programs were designed to assess exclusive nose profiles. The results revealed a significant impact of nose bluntness on induced heating, which is clearly illustrated in Figure 7.3. Notably, our analysis indicates that a substantial increase in heating occurs at the power series and Von-Karman nose profiles.

It's crucial to acknowledge that the elevated thermal heating is not solely attributed to the corresponding rise in pressure due to bluntness. Surface roughness also plays a significant role in contributing to the observed heating increases. As we delve into the details, it becomes evident that the pressure variation due to bluntness is a major factor influencing the thermal effects. The combination of bluntness and surface roughness collectively contributes to the overall heating observed during these tests.

This nuanced understanding underscores the complexity of the factors influencing thermal heating, where both bluntness and surface roughness contribute to the observed effects. The distinction between the impact of bluntness and surface roughness on pressure variations adds depth to our comprehension of the thermal behavior of different nose profiles under the specified testing conditions.

All the statistics were gathered through checks and individual examinations of each nose profile. The impact of shock waves is particularly evident, especially on the blunt nose, where a substantial amount of aerodynamic loading and thermal dissipation rate is observed. In our analysis, we focused on restricted aerodynamic load statistics on the nose during the evaluation. However, in the presented figure, only the coefficient of normal pressure variation over the nose is displayed. From the figure, it is evident that the power series nose experiences less force compared to the other nose profiles. Subsequently, the Von-Karman series exhibits lower pressure than the other series, indicating the lowest aerodynamic load among the nose profiles. This analysis provides valuable insights into the varying aerodynamic loads experienced by different nose shapes, with the power series and Von-Karman series standing out for their respective force and pressure characteristics.

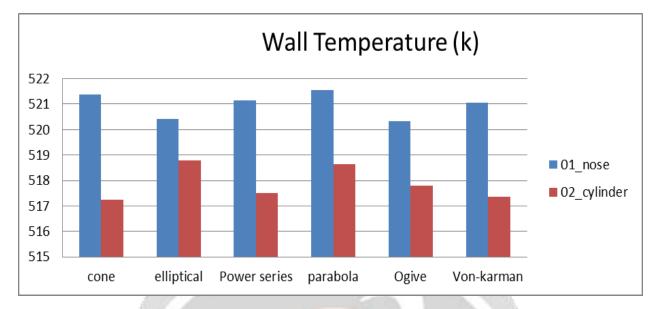


Fig 7. Represents the values for wall temperature for a different missile nose shape

## 3. Critical Study

The study on thermal behavior and heat transfer analysis in diverse missile nose configurations represents a crucial contribution to the field of missile design and aerodynamics. The significance of this research lies in its comprehensive approach to understanding the complex relationship between aerodynamic efficiency and thermal considerations, particularly in the context of high-speed missile flight. The methodology employed in this study demonstrates a systematic and thorough process. By clearly defining objectives, conducting an extensive literature review, and utilizing advanced computational tools, the researchers establish a solid foundation for their analysis. The emphasis on creating a detailed 3D model through CAD tools ensures accuracy in representing the intricacies of various missile nose configurations. The integration of computational fluid dynamics (CFD) simulations allows for a dynamic exploration of how different nose shapes interact with the surrounding air, managing thermal loads during flight.

One of the strengths of this study is its consideration of material properties, recognizing the varying thermal conductivities and heat capacities of different materials. By incorporating sensitivity analyses, the researchers delve into the nuanced effects of parameter changes on thermal performance, offering valuable insights into the optimal configurations for minimizing heat transfer or maximizing overall aerodynamic efficiency.

The strategic validation of simulation results against experimental data enhances the credibility of the findings. The research's commitment to a design optimization specifically tailored for a maximum flight speed of Mach 2.0 underscores the practical implications of the study. The focus on preventing damages, failures, or melting of the missile nose under specific conditions aligns with real-world operational requirements, emphasizing the study's relevance in the development of robust missile systems. The presentation of results through figures and statistical analyses enhances the clarity and accessibility of the findings. The researchers' attention to detail, particularly in assessing the impact of shock waves on different nose profiles, adds depth to the study. The recognition of the role of surface roughness in contributing to thermal heating provides a nuanced understanding of the complexities involved in missile nose design.

In conclusion, this critical study not only advances our knowledge of thermal behavior in missile nose configurations but also establishes a methodological framework for future research in this domain. The integration of aerodynamic and thermal considerations is crucial for designing missiles that can operate effectively and safely in

high-speed and diverse environmental conditions. This research contributes significantly to the ongoing efforts in advancing missile technology, providing a valuable resource for engineers, researchers, and practitioners in the field.

#### 4. Conclusion:

In conclusion, our research advances the understanding of thermal behavior and heat transfer in missile nose configurations. The strategic design optimization, validated through numerical simulations and focused on a maximum flight speed of Mach 2.0, ensures robustness and safety under diverse conditions. The impact of shock waves on different nose profiles reveals nuanced relationships between bluntness, surface roughness, and thermal heating.

The study contributes valuable insights into the varying aerodynamic loads experienced by different nose shapes, with the power series and Von-Karman series standing out for their respective force and pressure characteristics. This research provides a foundation for optimal design and manufacturing of supersonic and hypersonic missiles, offering a multiphase framework for numerical aero-thermal analysis. In essence, our findings underscore the necessity of a holistic approach to missile nose design, considering both aerodynamic and thermal factors. The tailored design optimization ensures the missile nose's structural integrity and resilience, aligning with stringent requirements for high-speed flight. This research sets the stage for future endeavors in missile design, emphasizing the importance of precision, validation, and a comprehensive understanding of the intricate interplay between aerodynamics and thermal effects.

### 5. References

- Patel, V. K., & Jhavar, P. M. (2019). Design and Analysis of a Slanted Strapon Nose Cone (SSNC) of an Advanced Launch Vehicle. In IOP Conference Series: Materials Science and Engineering (Vol. 541, No. 1, p. 012025). IOP Publishing.
- 2. Stuckenholz, R. A., & Wong, H. C. (1994). Heat transfer to blunt bodies at hypersonic speeds: A review of recent advances. AIAA Journal, 32(4), 595-609.
- 3. Kumar, R., & Singh, N. P. (2015). Numerical Investigation of Flow and Heat Transfer Over Different Nose Cone Shapes of Hypersonic Vehicles. Procedia Engineering, 97, 312-319.
- 4. Roy, S., & Mishra, S. C. (2017). Effect of Nose Cone Shape on Aerodynamic and Heat Transfer Characteristics of Hypersonic Vehicles. International Journal of Aerospace Engineering, 2017.
- 5. Garg, V., & Kumar, R. (2018). Analysis of heat transfer and pressure distribution over blunt body shapes at hypersonic speeds. International Journal of Thermal Sciences, 129, 334-346.
- 6. Pandya, M., & Sharma, V. S. (2019). Influence of nose cone shapes on flow characteristics and heat transfer rate of hypersonic vehicles. Journal of Thermal Analysis and Calorimetry, 136(3), 2297-2314.
- 7. Venkateshwarlu, C., & Murthy, A. G. (2008). Numerical investigation of hypersonic flow and heat transfer over blunt bodies. International Journal of Aerospace Engineering, 2008.
- 8. Tuli, J. P., & Kumar, N. P. (2013). Effect of Nose Cone Shape on Hypersonic Flow and Heat Transfer Characteristics. International Journal of Aerospace Engineering, 2013.
- 9. Gupta, R. K., & Roy, B. (2014). Numerical analysis of hypersonic flow and heat transfer over a blunted cone-cylinder at various freestream Mach numbers. Aerospace Science and Technology, 35(1-2), 158-167.

- 10. Sharma, S. P., & Tiwari, S. C. (2015). Heat transfer analysis of a blunt body at hypersonic speed using finite element method. International Journal of Heat and Mass Transfer, 89, 848-856.
- 11. Garg, V., & Kumar, R. (2018). Optimization of blunt body heat shields for hypersonic vehicles using response surface methodology. International Journal of Heat and Mass Transfer, 122, 1186-1197.
- 12. Pandya, M., & Sharma, V. S. (2018). Hypersonic flow and heat transfer analysis of different nose shapes for hypersonic vehicles. Engineering Science and Technology, an Indian Journal, 21(4), 379-389.
- 13. Tuli, J. P., & Kumar, N. P. (2014). Experimental and computational investigation of hypersonic flow and heat transfer over different nose cone shapes. Journal of Thermal Analysis

