# PROGNOSIS OF STOCK RATE USING MACHINE LEARNING TECHNIQUES

Kavinila Anbuchezhian Department Of Information Technology Jeppiaar Engineering College (Affiliated to Anna University) Chennai,Tamilnadu kavinilachezhian@gmail.com

Girisha S Department Of Information Technology Jeppiaar Engineering College (Affiliated to Anna University) Chennai, Tamilnadu priyagiri0700@gmail.com

> Lithika M S Department Of Information Technology Jeppiaar Engineering College (Affiliated to Anna University) Chennai, Tamilnadu <u>mslithika2000@gmail.com</u>

> Dr.G.Sumathy Department Of Information Technology Jeppiaar Engineering College (Affiliated to Anna University) Chennai, Tamilnadu sumathyjayaram1910@gmail.com

Abstract— By and large, foreseeing how the securities exchange will perform is perhaps the most troublesome thing to do. It very well may be portrayed as one of the most basic interaction to anticipate that. This is an exceptionally perplexing errand and has vulnerabilities. Thus, stock cost forecast has turned into a significant exploration region. The point is to anticipate AI based methods for stock cost expectation brings about best exactness. The examination of dataset by directed AI techniques (SMLT) to catch a few data's like, variable recognizable proof, uni-variable investigation, bi-variate and multivariate investigation, missing worth medicines and break down the information approval, information cleaning/planning and information representation will be finished on the whole given dataset. To propose an AI based strategy to precisely foreseen the stock cost Index esteem by expectation brings about the type of stock cost increment or stable state best exactness from contrasting oversee characterization AI calculations. Furthermore, to look at and talk about the exhibition of different AI calculations from the given vehicle traffic division dataset with assessment. Dataset with assessment order report, recognize the disarray grid and to arranging information from need and the outcome shows that the viability of the proposed AI calculation method can measure up to best exactness with accuracy, Recall and F1 Score.

Keywords—Artificial Intelligence, Pre-processing, Data Wrangling, Visualization

## I. INTRODUCTION

Prognosis of Stock rate using machine learning helps you discover the future value of company stock and other financial assets traded on an exchange. The entire idea of predicting stock prices is to gain significant profits. Predicting how the stock market will perform is a hard task to do. There are other factors involved in the prediction, such as physical and psychological factors, rational and irrational behavior, and so on. All these

factors combine to make share prices dynamic and volatile. This makes it very difficult to predict stock prices with high accuracy.

### A. DATA SCIENCE

Information science is an interdisciplinary field that utilizes logical strategies, cycles, calculations and frameworks to remove information and experiences from organized and unstructured information, and apply information and significant bits of knowledge from information across an expansive scope of utilization spaces. The expression "information science" has been followed back to 1974, when Peter Nair proposed it as an elective name for software engineering. In 1996, the International Federation of Classification Societies turned into the main meeting to highlight information science as a subject explicitly. Nonetheless, the definition was still in transition. Information science can be characterized as a mix of math, business keenness, devices, calculations and AI methods, all of which assist us in figuring out the concealed bits of knowledge or examples from crude information which with canning be of significant use in the development of large business choices.

## B. ARTIFICIAL INTELLIGENCE

Man-made brainpower (AI) alludes to the reaction of human knowledge in machines that are customized to think like people and copy their activities. The term may likewise be applied to any machine that shows qualities related with a human psyche, for example, learning and critical thinking. few well known accounts utilize the expression "man-made reasoning" to portray machines that copy "mental" capacities that people partner with the human psyche, for example, "learning" and "critical thinking", but this definition is dismissed by significant AI scientists. Man-made reasoning is the reproduction of human knowledge processes by machines, particularly PC frameworks. Explicit uses of AI incorporate master frameworks, normal language handling, discourse acknowledgment and machine vision.

## C. MACHINE LEARNING

ML is to foresee the future from past information. AI (ML) is a sort of man-made reasoning (AI) that furnishes PCs with the capacity to learn without being expressly customized. AI centers around the improvement of Computer Programs that can change when presented to new information and the rudiments of Machine Learning, execution of a basic AI calculation utilizing python. Interaction of preparing and forecast includes utilization of specific calculations. It feed the preparation information to a calculation, and the calculation utilizes this preparing information to give forecasts on other test information. AI can be generally isolated in to three classes. There are directed learning, solo learning and support learning. Regulated learning program is both given the information and the comparing marking to learn information must be named by an individual ahead of time. Solo learning is no marks. It gave to the learning calculation. This calculation needs to sort out the bunching of the information. At long last, Reinforcement advancing progressively cooperates with its current circumstance and it gets positive or negative criticism to work on its exhibition.

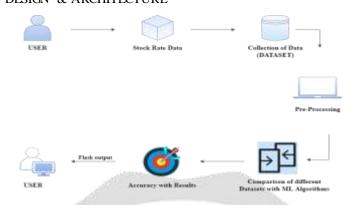
## II. PROPOSED SYSTEM:

In Exploratory Data Analysis of stock the datasets from various sources would be consolidated to shape a summed up dataset, and afterward unique AI calculations would be applied to separate examples and to get results with greatest exactness. In Data Wrangling, the report will stack in the information, check for neatness, and afterward trim and clean given dataset for examination. Ensure that the archive steps cautiously and legitimize for cleaning choices. Here in Data Assortment the informational index gathered for anticipating given information is parted into Training set and Test set. For the most part, 7:3 proportions are applied to part the Training set and Test set. The Data Model which was made utilizing AI calculations are applied on the Training set and in light of the experimental outcome exactness, Test set expectation is finished. By Building the classification model, anticipating the stock issue, choice tree calculation forecast model is powerful a direct result of the accompanying reasons: It gives improved brings about characterization issue. It is solid in pre-processing exceptions, unimportant factors, and a blend of nonstop, unmitigated and discrete factors. It produces out of sack gauge mistake which has shown to be unprejudiced in many tests and it is generally simple to tune with. It provides better results in classification problem. It is strong in preprocessing outliers, irrelevant variables, and a mix of continuous, categorical and discrete variables Also, it produces out of bag estimate error which has proven to be unbiased in many tests and it is relatively easy to tune with.

#### A. Advantages

• These reports are to the investigation of applicability of machine learning techniques for stock price prediction in operational conditions.

• Finally, it highlights some observations on future research issues, challenges, and needs.



#### III. SYSTEM DESIGN & ARCHITECTURE

Fig 1. Architecture Of Prognosis Of Stock Rate

# **IV.ALGORITHMS & TECHNIQUES**

In machine learning and statistics, classification is a supervised learning approach in which the computer program learns from the data input given to it and then uses this learning to classify new observation. This data set may simply be bi-class (like identifying whether the person is male or female or that the mail is spam or non-spam) or it may be multi-class too. Some examples of classification problems are: speech recognition, handwriting recognition, bio metric identification, document classification etc. In Supervised Learning, algorithms learn from labeled data. After understanding the data, the algorithm determines which label should be given to new data based on pattern and associating the patterns to the unlabeled new data.

#### A. Logistic Regression

It is a measurable strategy for dissecting an informational collection where there are one free factor that decide a result. The result is estimated with a dichotomous variable (wherein there are just two potential results). The objective of Logistic regression is to track down the best fitting model to portray the connection between the dichotomous quality of interest (subordinate variable = reaction or result variable) and a bunch of free (indicator or logical) factors. Logistic Regression is a Machine Learning order calculation that is utilized to foresee the likelihood of an unmitigated ward variable.

## B. Random Forest Classifier

Random forests or random decision forests are an ensemble learning method for classification, regression and other tasks, that operate by constructing a multitude of decision trees at training time and outputting the class that is the mode of the classes (classification) or mean prediction (regression) of the individual trees. Random decision forests correct for decision trees' habit of over fitting to their training set. Random forest is a type of supervised machine learning algorithm based on ensemble learning. Ensemble learning is a type of learning where you join different types of algorithms or same algorithm multiple times to form a more powerful prediction model.

## C. Decision Tree Classifier

It is one of the most impressive and well known calculation. Decision tree calculation falls under the classification of directed learning calculations. It works for both ceaseless as well as absolute result factors.

#### D. Naive Bayes algorithm:

The Naive Bayes algorithm is an intuitive method that uses the probabilities of each attribute belonging to each class to make a prediction. It is the supervised learning approach you would come up with if you wanted to model a predictive modeling problem probabilistically.

#### V. RESULT SNAPSHOT

A. Stock Rate Pre-processing:

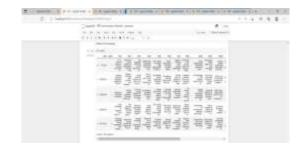


Fig 2 Before pre-processing

R. Control		
	T127272	
	CONSIGNATION IN THE REAL PROPERTY OF THE REAL PROPE	Cha.
15		
	11.1111111.11111.1.1111	
for fight a		
	Fig 3. After Pre-processing	
	B. Data Analysis and Visualization	
1 / / mm-mail	((	
A	(m. 1	
	A CONTRACTOR OF	a 11 3
15		
	THE REPORT	
		N 153
	The second	
		100 8
	Fig 4 Data Analysis and Visualization	
	Tig + Data Milarysis and Visualization	
		P
	1	
	C. Testing/Training Data	
	CONTRACTOR OF A DESCRIPTION OF A DESCRIP	
	" Line Second	


# 0 × 0 9 × 6 \* \* 0

Fig 5 Testing/Training Data



# D. Deployment of Result:

Fig 6. Input Screen



The overall output can help to find the Prognosis of Stock price. When the actual output and predicted output are same then the Output is Stable or else it will predict it as decreased.

# FUTURE ENHANCEMENTS

Stock value forecast to associate with cloud. To stream line the work to execute in Artificial Intelligence climate.

## CONCLUSION

The logical interaction began from information cleaning and handling, missing worth, exploratory investigation lastly model structure and assessment. The best exactness on open test set is higher precision score will be find out. This application can assist with tracking down the Prediction of Stock cost.

# REFERENCES

[1] Masoud, Najeb MH(2017) "The impact of stock market performance upon economic growth." International Journal of Economics and Financial Issues 3(4): 788–798.

[2] Murkute, Amod, and Tanuja Sarode (2015) "Forecasting market price of stock using artificial neural network." International Journal of Computer Applications 124 (12).

[3] Hur, Jung, Manoj Raj and Yohanes E. Riyanto. (2006) "Finance and trade: A cross-country empirical analysis on the impact of financial development and asset tangibility on international trade." World Development 34 (10):1728-1741.

[4] Li, Lei, Yabin Wu, Yihang Ou, Qi Li, Yanquan Zhou, and Daoxin Chen. (2017) "Research on machine learning algorithms and feature extraction for time series." IEEE 28th Annual International Symposium on Personal, Indoor, and Mobile Radio Communications (PIMRC): 1-5.

[5] Seber, George AF and Lee, Alan J. (2012) "Linear regression analysis." John Wiley & Sons 329

[6] Reichek, Nathaniel, and Richard B. Devereux. (1982) "Reliable estimation of peak left ventricular systolic pressure by M-mode echo graphic determined end-diastolic relative wall thickness: identification of severe aortic stenosis in adult patients." American heart journal 103

(2) 202-209.

[7] Chong, Terence Tai-Leung, and Wing-Kam Ng (2008) "Technical analysis and the London stock exchange: testing the MACD and RSI rules using the FT30." Applied Economics Letters 15 (14): 1111-1114.

[8] Zhang, G. Peter. (2003)"Time series forecasting using a hybrid ARIMA and neural network mode." Neuro computing 50: 159-175.

[9] Suykens, Johan AK, and Joos Vandewalle (1999) "Least squares support vector machine classifiers." Neural processing letters 9 (3): 293-300.

[10] Liaw, Andy, and Matthew Wiener (2002) "Classification and regression by Random Forest."

